

COMPLETE LINE-UP WITH HIGH EFFICIENCY EVEN AT -20°C



- Designed for 24h/7d a week operation
- Server room logic control PAW-SERVER-PKEA
- Wide range: 5 capacities from 2.5 to 7.1kW
- Highest Energy Rating: A+++ (2.5 to 5kW units)
- Highly efficient performance even at -20°C outside
- Uses new R32 refrigerant
- High durability rolling bearings
- Additional piping sensors to prevent freezing
- Wired control included

High efficiency all year round

This Wall Mounted air conditioner is designed for professional, critical applications such as computer rooms where reliable cooling inside the room is necessary even when the outside temperature is low.

NON STOP

OPERATION

Complete line-up with high efficiency even at -20°C

Indoor Fan. Cross-Flow-Fan.

- High durability rolling bearings, large size (ϕ 105mm) fan
- · High efficiency blade
- Random pitch blade (low sound)

Compressor.

DC2P Panasonic original compressor, with high efficiency and reliability.

Why is the Panasonic R2 Rotary Compressor so efficient?

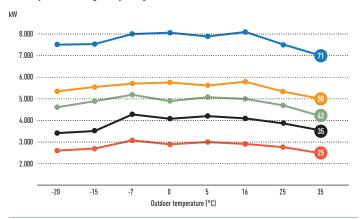
- 1. High efficiency motor: the premium silicon steel motor meets industry efficiency requirements
- 2. Improved lubrication of high volume oil pump: the extended, high volume oil pump in conjunction with a larger capacity oil reservoir provides superior lubrication
- 3. Accumulator has larger refrigerant capacity: the larger accumulator accommodates generous refrigerant amounts needed in longer pipe length installations



TKEA series is the solution for small server room applications, where simplicity, reliability and low operating range are all required. Designed to maintain capacity, even during severe outdoor conditions, the TKEA series will work with exceptional performance - even when it is as low as -20°C outside.

Exceptional efficiency means exceptional savings

PKEA provides high capacity at -20°C!

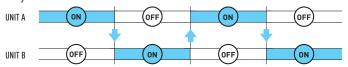


PAW-SERVER-PKEA Logic

Group wiring of 2 TKEA systems ensures auto individual control.

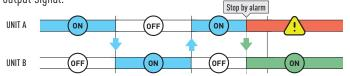
Rotation operation time line

Every 12 hours units change operation On/Off to increase compressor lifecycle.



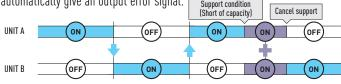
Back up operation time line

When unit A has an error, unit B switches on automatically and gives the error output signal.



Support operation time line

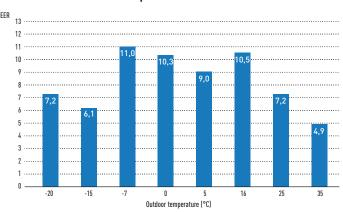
When room temperature rises to than 28°C, both units work together and automatically give an output error signal.



R32 Refrigerant Gas: 75% less impact on global warming than R410A

Be ready for the future, the new generation of Panasonic heating and cooling systems are designed to optimize the operation with R32 refrigerant. The new R32 Refrigerant is more environmentally friendly than R410a widely used over recent years. R32 has zero impact on the ozone layer and it has 75% less impact on global warming vs R410A.

EER at different outdoor temperature KIT-Z25-TKEA



Server room logic with control PAW-SERVER-PKEA


This simple control can operate the server room logic with 2 TKEA units: Redundancy, Back up and support operation. Also it has dry contacts for external control: 2 inputs and 4 outputs. PAW-SERVER-PKEA is ready to install in Standard DIN Rail



Inputs	Output		
ON/OFF Unit A	Status Unit A and B		
ON/OFF Unit B	Alarm Unit A and B		

Server room logic BMS interface

For full BMS integration with biderectional communication, Panasonic offer different interfaces for integrate to Modbus and Bacnet. This devices are also compatible with Standard DIN Rail





KIT

NEW Wall Mounted Professional Inverter -20°C R32 GAS











KIT-Z71-TKEA

KIT-Z42-TKEA

CZ-TACG1 Panasonic Wifi kit: Optional.

KIT-Z50-TKEA

MH			MII-ZZJ-INLA	KII-ZJJ-IKLA	MII-242-INLA	KII-ZJU-IKLA	MII-Z/I-INLA
Cooling capacity	Nominal (Min - Max)	kW	2,50 (0,85 - 3,00)	3,50 (0,85 - 4,00)	4,20 (0,98 - 5,00)	5,00 (0,98 - 6,00)	7,10 (0,98 - 8,10)
EER 1)	Nominal (Min - Max)	W/W	4,90 (5,00 - 4,29) A	4,07 (5,00 - 3,64) A	3,82 (4,90 - 3,25) A	3,60(3,50-3,09)A	3,17(2,33-3,03)B
SEER 2)		W/W	8,50 A	8,50 A	8,50 A+++	8,50 A***	6,10 A++
Pdesign		kW	2,5	3,5	4,2	5,0	7,1
Input power cooling	Nominal (Min - Max)	kW	0,51 (0,17 - 0,70)	0,86 (0,17 - 1,10)	1,10 (0,20 - 1,54)	1,39 (0,28 - 1,94)	2,24 (0,42 - 2,67)
Annual energy consur	mption 3)	kWh/a	103	144	173	206	407
Heating capacity	Nominal (Min - Max)	kW	3,40 (0,85 - 5,40)	4,00 (0,85 - 6,60)	5,40 (0,98 - 7,25)	5,80 (0,98 - 8,00)	8,60 (0,98 - 9,90)
Heating capacity at -7	7°C	kW	3,33	4,07	4,30	5,00	6,13
COP 1)	Nominal (Min - Max)	W/W	4,86 (5,15 - 4,12) A	4,35 (5,15 - 3,63) A	4,00 (4,45 - 3,37) A	4,03 (2,88 - 3,20) A	3,51(2,45-3,47)B
SCOP 2)		W/W	4,50 △ +	4,40 A+	4,30 A+	4,40 A+	4,00 A +
Pdesign at -10°C		kW	2,8	3,6	3,8	4,4	5,5
Input power heating	Nominal (Min - Max)	kW	0,70(0,17-1,31)	0,92(0,17-1,82)	1,35 (0,22 - 2,15)	1,44 (0,34 - 2,50)	2,45 (0,40 - 2,85)
Annual energy consur	mption 3)	kWh/a	871	1145	1237	1400	1925
Indoor unit	·		CS-Z25TKEA	CS-Z35TKEA	CS-Z42TKEA	CS-Z50TKEA	CS-Z71TKEA
Power source		V	230	230	230	230	230
Recommended fuse		Α	16	16	16	16	20
Connection indoor / outdoor		mm²	4 x 1,5	4 x 1,5	4 x 1,5	4 x 2,5	4 x 2,5
Air Volume	Cool / Heat	m³/min	10,4/11,7	10,7/12,4	18,2/20,2	19,2/21,3	20,2/21,0
Moisture removal volu	ume	L/h	1,5	2,0	2,4	2,8	4,1
	Cool (Hi / Lo / Q-Lo)	dB(A)	39/25/21	42/28/21	43/32/29	44/37/30	47/38/35
Sound pressure 4)	Heat (Hi / Lo / Q-Lo)	dB(A)	41/27/22	43/30/22	44/35/29	44/37/30	47/38/35
Dimension / Net weig	jht HxWxD	mm / kg	295 x 919 x 194 / 9	295 x 919 x 194 / 10	302 x 1120 x 236 / 12	302 x 1120 x 236 / 12	302 x 1120 x 236 / 13
Outdoor unit			CU-Z25TKEA	CU-Z35TKEA	CU-Z42TKEA	CU-Z50TKEA	CU-Z71TKEA
Sound pressure 4)	Cool / Heat (Hi)	dB(A)	46/48	48/50	48/50	48/50	52/54
Dimension 5] / Net wei	ight HxWxD	mm / kg	619 x 824 x 299 / 37	619 x 824 x 299 / 38	619 x 824 x 299 / 38	695 x 875 x 320 / 43	695 x 875 x 320 / 49
Piping connections	Liquid pipe	Inch (mm)	1/4(6,35)	1/4(6,35)	1/4 (6,35)	1/4 (6,35)	1/4 (6,35)
	Gas pipe	Inch (mm)	3/8 (9,52)	3/8 (9,52)	1/2(12,70)	1/2(12,70)	5/8 (15,88)
Pipe length range		m	3~20	3~20	3~20	3~30	3~30
Elevation difference (i	in/out) 6]	m	15	15	15	15	20
		m	7,5	7,5	7,5	7,5	10
Additional gas amount		g/m	10	10	10	15	25
Refrigerant (R32)		kg/TCO, Eq.	0,96/0,648	1,00/0,675	1,08/0,729	1,15/0,776	1,32/0,891
	Cool Min ~ Max	°C	-20~+43	-20~+43	-20~+43	-20~+43	-20~+43
0 .:		°C	-15~+24	-15~+24	-15~+24	-15~+24	-15~+24
Operating range	Heat Min ~ Max	°C	-15~+24	-13+24			
Operating range Accessories	Heat Min ~ Max	- U	-1J~+24	Accessories		10 121	10 121
	Heat Min ~ Max NEW Panasonic Wifi kit					er water compatible with	
Accessories		for internet con	trol	Accessories		er water compatible with	

KIT-Z35-TKEA

CZ-TACG1 NEW Panasonic Wifi kit for internet control	
CZ-CAPRA1 RAC interface adapter for integration into P Link	
PAW-AC-BAC-1 BacNet interface for TKE and UKE models	
PAW-AC-MBS-1 Modbus interface for TKE and UKE models	

Accessories	
PAW-WTRAY	Tray for condenser water compatible with base ground support
PAW-GRDSTD40	Outdoor elevation platform
PAW-GRDBSE20	Outdoor base ground support for noise and vibration absorption
PAW-SERVER-PKEA	PCB for installation in server rooms with security

1) EER and COP calculation is based in accordance to EN14511. 2) Energy Label Scale from A+++ to D. 3) The annual energy consumption is calculated in accordance to EU/626/2011. 4) The sound pressure of the units shows the value measured of a position 1m in front of the main body and 0,8m below the unit. The sound pressure is measured in accordance with Eurovent 6/C/006-97 specification. O-Lo: Quiet mode. Lo: The lowest fan speed. 5) Add 70mm for piping port. 6) When installing the outdoor unit at a higher position than the indoor unit.



Our heat

containing the

refrigerant R32

show a drastic

reduction in

the value of

Warming

pumps









Inverter Plus System classification highlight the Panasonic highest performing systems



Panasonic R2 Rotary Compressor. Designed to withstand extreme conditions, it delivers high performance and efficiency.



KIT-Z25-TKEA

With Super Quiet technology our devices are much more quiet than a library (30dB(A)).



Down to -20°C in cooling only mode. The air conditioner works in cooling only mode with an outdoor temperature of



Down to -15°C The Panasonic in heating renewal system mode. The air allows good conditioner quality existing R410A or R22 works in heat pump mode pipe work to be re-used whilst with an outdoor installing new temperature as low as -15°C. high efficiency R32 systems.



This unit is ready to connect to internet and be managed by smartphone, with a powerful and user friendly App to manage the comfort wherever you



Ready to be integrated and be managed by Panasonic centralized systems with



Communication port to integrate the unit to home and building management systems most

Energy

To find out how Panasonic cares for you, log on to www.Panasonic.co.uk/aircon

uk-aircon@eu.panasonic.co.uk

Heating & Cooling Solutions Panasonic Appliances Air Conditioning Europe (PAPAEU) Panasonic UK, a branch of Panasonic Marketing Europe GmbH Maxis 2, Western Road, Bracknell, Berkshire, RG12 1RT, UK

heating & cooling solutions

